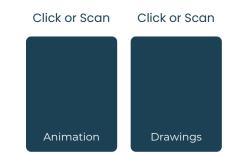



# **SUSPENSIONS**

### Introduction to Type 08

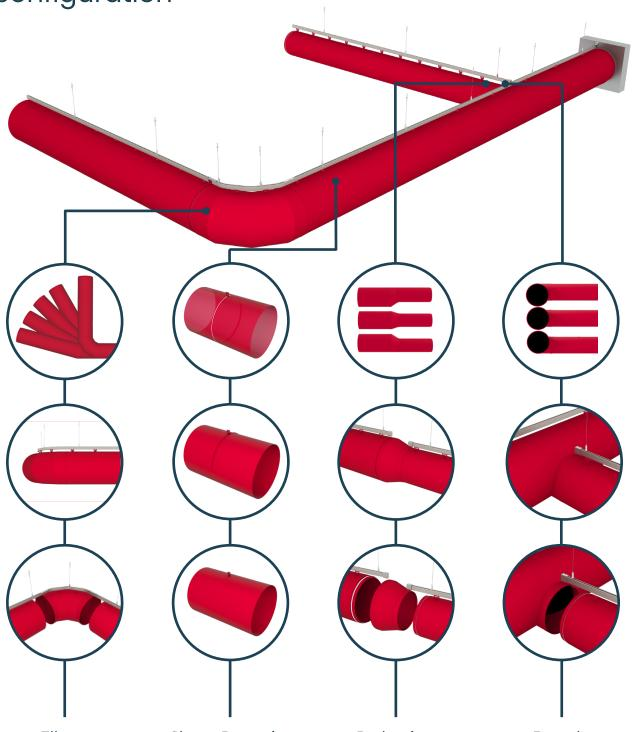
Single Cable Drop Suspended H-Rail

- Aesthetically pleasing installation
- Stable installation
- Great for larger diameters with retention system





Example of duct system configuration



#### **Elbows**

We provide custom elbows in any degree and size.

### **Shape Retention**

Our ducts come with your selected Shape Retention solution:
All-in-One or Internal 360° Hoops. The 360° hoops are hidden inside the duct whereas All-in-One 180° hoops are sewn on the exterior. Shape retaining hardware is removable for laundering.

#### Reductions

Concentric and eccentric reducers are available.

**Branches** 

Concentric and eccentric branch take-offs are available.

Options available for Type 08

## H-RAIL for Type 08

When assembling an H-rail system the pieces of H-rail are joined together by using a metal connector that is fastened to each rail using set screws. The duct will have sliders or a bulb edge to slide into the H-rail at the appropriate locations for both single and double H-rail configurations. The rails are bent to the exact angle that is needed to suit the elbows in your FabricAir duct system.



