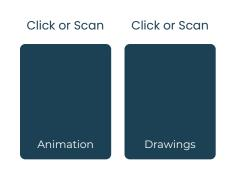


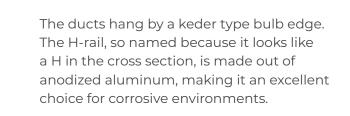
SUSPENSIONS

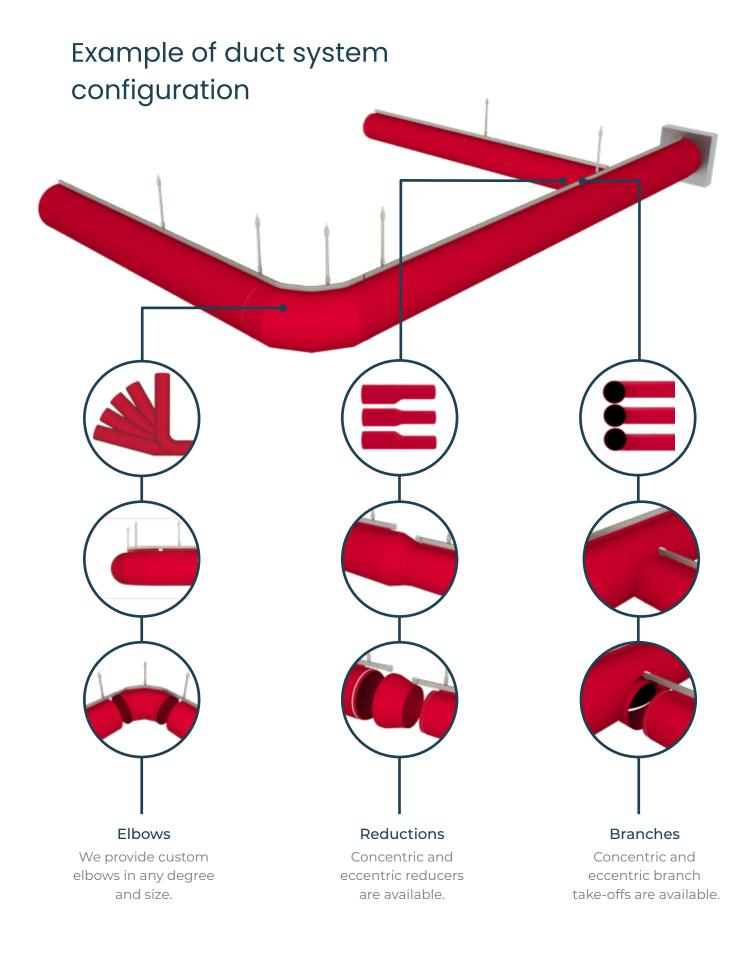
Introduction to Type 07

Single Suspended Fixed H-Rail

- Aesthetically pleasing installation
- Stable installation
- Great for larger diameters with retention system








H-RAIL for Type 07

When assembling an H-rail system the pieces of H-rail are joined together by using a metal connector that is fastened to each rail using set screws. The duct will have sliders or a bulb edge to slide into the H-rail at the appropriate locations for both single and double H-rail configurations. The rails are bent to the exact angle that is needed to suit the elbows in your FabricAir duct system.





fabricair.com/contacts

All rights reserved to FabricAir®, 2022. The latest version can be downloaded from fabricair.com. We are not responsible for printing errors.

