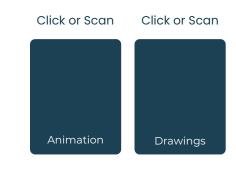



SUSPENSIONS

Introduction to Type 06 Double Suspended Fixed H-Rail

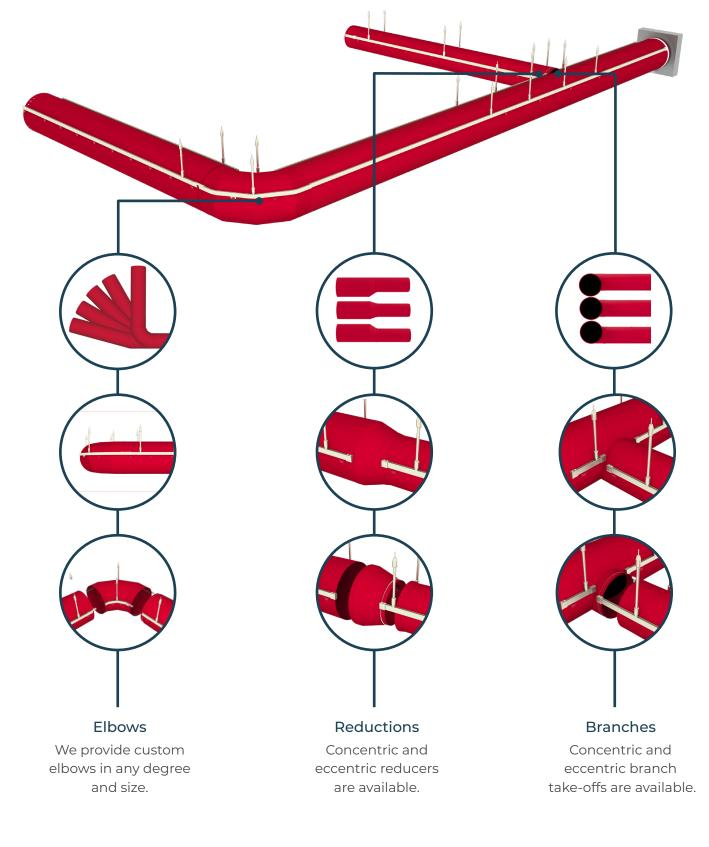
- Aesthetically pleasing installation
- Stable installation
- Great for larger diameters
- Plastic sliders or RapidSlider are used to fix the duct to the H-rail





The H-rail, so named because it looks like a H in the cross section, is made out of anodized aluminum, making it an excellent choice for corrosive environments.

Example of duct system configuration



H-RAIL for Type 06

When assembling an H-rail system the pieces of H-rail are joined together by using a metal connector that is fastened to each rail using set screws. Plastic sliders or RapidSlider are used to fix the duct to the H-rail. The rails are bent to the exact angle that is needed to suit the elbows in your FabricAir duct system.



fabricair.com/contacts

All rights reserved to FabricAir®, 2022. The latest version can be downloaded from fabricair.com. We are not responsible for printing errors.



H-Rail